# AC/DC 50W Enclosed Switching Power Supply MORNSUN®

LM50-10Cxx, LM50-10Cxx-Q Series



### **FEATURES**

- Universal 85 264VAC or 120 370VDC Input voltage
- Operating ambient temperature range: -30°C to +70°C
- High efficiency, high reliability and long life
- LED indicator for power on
- Output short circuit, over-current, over-voltage protection
- High I/O isolation test voltage up to 3000VAC
- Withstand 5G vibration test
- 3 years warranty
- Operating altitude up to 5000m
- Design refer to EN60335-1, GB4943.1

This LM50-10Cxx series of power converter design features 3 output versions, which can independently supply 3 different loads in the system. The products can be used in harsh working environments with an ambient temperature range from -30 $\degree$  to +70 $\degree$ , without the need of a fan for further heat dissipation. In addition, the converters EMC immunity performance meets the requirements of IEC61000 standard and meet emission standard CISPR32/EN55032, class B without any external components, thus providing excellent EMC protection. The products also meet IEC/EN/UL62368, EN60335, GB4943 safety standards. The converters integrate a variety of protection features and offer a high-performance to low-cost ratio providing the best power solution for a variety of industries such as industrial control equipment, instrumentation and smart home and building equipment application.

Selection Guide												
Certification	Part No.*	Output	Nominal Output Voltage and Current(Vo/Io)		Working Current Range*			Efficiency at 230VAC	Max. Capacitiv (µF)		'e Load	
		Power	Vo1/lo1	Vo2/lo2	Vo3/lo3	lo1	lo2	lo3	(%) Typ.	Vo1	Vo2	Vo3
EN/BIS/BS/UL	LM50-10C 051212-20	50W	+5V/4.0A	+12V/2.0A	-12V/0.5A	0.4-5.0A	0.2-2.5A	0.1-1.0A	81	4000	2000	470
	LM50-10C 052412-10	51W	+5V/3.0A	+24V/1.0A	+12V/1.0A	0.3-5.0A	0.1-1.5A	0.1-1.5A	85	3000	1000	1000
EN/BIS BS/IEC/UL	LM50-10C 051515-15	50W	+5V/4.0A	+15V/1.5A	-15V/0.5A	0.4-5.0A	0.15-2.0A	0.1-1.0A	83	4000	1500	470

Note: 1.\*Working current range: If any one of the 3 outputs arrive at the maximum current, the total output power cannot exceed the rated power and working time < 3s:

2.\*Use suffix "Q" for conformal coating.

3.\*The product picture is for reference only. For details, please refer to the actual product.

Input Specificatio	ons					
Item	Operating Conditions		Min.	Тур.	Max.	Unit
	AC input		85		264	VAC
Input Voltage Range	DC input	DC input				VDC
Input Frequency			47		63	Hz
	115VAC			1.3		
Input Current	230VAC	230VAC			0.8	
	115VAC	October		30		- A
Inrush Current	230VAC	Cold start		50		
Leakage Current	240VAC		<2.0mA			
Hot Plug		Unavailable				

Output Specifications									
Item	Operating Conditions	Operating Conditions				Max.	Unit		
Output Voltage Accuracy	Full load range	Vo1			±2.0		%		
			LM50-10C051212-20		±6.0				
		Vo2	LM50-10C051515-15	-4.0		+8.0			
			LM50-10C052412-10	-4.0		+8.0			

**MORNSUN®** 

MORNSUN Guangzhou Science & Technology Co., Ltd.

2023.07.27-A/7

Page 1 of 4

## AC/DC 50W Enclosed Switching Power Supply MORNSUN® LM50-10Cxx, LM50-10Cxx-Q Series



	1				1	1			
			LM50-10C051212-20		±3.0	±5.0			
		Vo3	LM50-10C051515-15		±3.0	±5.0			
			LM50-10C052412-10		±6.0				
		Vo1			±0.5				
			LM50-10C051212-20		±1.5				
		Vo2	LM50-10C051515-15		±1.5				
Line Regulation	Full load		LM50-10C052412-10		±2.0				
			LM50-10C051212-20		±0.5				
		Vo3	LM50-10C051515-15		±0.5				
			LM50-10C052412-10		±2.0		~		
		Vo1			±1.0		%		
			LM50-10C051212-20		±3.0	±5.0			
	10% - 100% load (Balanced load)	Vo2	LM50-10C051515-15		±3.0	±5.0			
Load Regulation			LM50-10C052412-10		±3.0	±5.0			
-			LM50-10C051212-20		±1.0				
		Vo3	LM50-10C051515-15		±1.0				
			LM50-10C052412-10		±4.0				
	20MHz bandwidth (peak-peak value)	Vo1			80				
					LM50-10C051212-20		120		
		Vo2	LM50-10C051515-15		120				
Ripple & Noise*			LM50-10C052412-10		150		mV		
			LM50-10C051212-20		120				
		Vo3	LM50-10C051515-15		120				
			LM50-10C052412-10		120				
Temperature Coefficient	Vo1				±0.03		<b>%/</b> ℃		
Voltage Adjustable Range*	Rated input voltage			4.75		5.50	VDC		
Switching Delay Time	Rated input voltage					3.0	S		
Output Voltage Rise Time	115/230VAC					30			
	115VAC			5			ms		
Hold-up Time	230VAC	30							
Min. Load						ing current i	ange		
Short Circuit Protection*	Recovery time <5s aft	er the short	circuit disappear	Hic	cup, continu	ous, self-rec	over		
Over-current Protection	3 outputs with balance	ed load		1	10% - 230% k	o, self-recov	er		
Over-voltage Protection				5.75VDC	C≪Vo1≪6.75	VDC (Outpu	ut clamp)		

Note: 1.\*The "Tip and barrel method" is used for ripple and noise test, output parallel 47uF electrolytic capacitor and 0.1uF ceramic capacitor, please refer to enclosed Switching Power Supply Application Notes for specific information;

2.\*When Vo1 working in the adjustable range, the output power please refer to power derating curve and should not be exceed the rated output power; 3.\*Vo3 cannot stay in short circuit for long time.

Genera	Specificatio	ons				
ltem		Operating Conditions	Min.	Тур.	Max.	Unit
	Input - output		3000			
Isolation	Input - 🕀	Electric Strength Test for 1min, leakage current <10mA	2000			VAC
Voltage	Output - 🕀		500			
	Input - output	Environment temperature: 25±5°C	100			MΩ
Insulation Resistance	Input - 🕀	Relative humidity: <95%RH, non-condensing	100			
Resistance	Output - 🕀	Testing voltage: 500VDC	100			
Operating Te	emperature		-30		+70	ĉ
Storage Temperature			-40		+85	C
Operating Humidity			20		90	0/ DU
Storage Humidity		Non-condensing	10		95	%RH

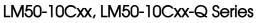
**MORNSUN®** 

MORNSUN Guangzhou Science & Technology Co., Ltd.

2023.07.27-A/7

Page 2 of 4

# AC/DC 50W Enclosed Switching Power Supply MORNSUN®






MTBF	MIL-HDBK-217F@25°C	>300,000 h				
Safety Class			CLASS I			
Safety Standard			Approval 8	& EN/BS EN6	52 (Part1) Sa 2368-1(Repo 5-1, GB4943	ort)
	Operating temperature derating	<b>+50</b> ℃ <b>to +70</b> ℃	2.5			<b>%)</b> C
Power Derating	Operating topporature derating	<b>-30</b> ℃ to + 50℃				%/VDC
		160VDC - 370VDC	0			
	input volidge derailing	120VDC - 160VDC	0.5			
	Input voltage derating	115VAC - 264VAC	0			
		85VAC - 115VAC	0.66			%/VAC

Physical Specifications						
Case Material	Metal (AL1100, SGCC)					
Dimension	99.00mm x 97.00mm x 30.00 mm					
Weight	240g (Тур.)					
Cooling Method	Air cooling					

EMC Specifications							
Emissions	CE	CISPR32/EN55032	CLASS B				
	RE	CISPR32/EN55032	CLASS B				
	Harmonic current	IEC/EN61000-3-2	CLASS A				
	ESD	IEC/EN61000-4-2	Contact ±6KV/Air ±8KV	perf. Criteria A			
	RS	IEC/EN61000-4-3	10V/m	perf. Criteria A			
	EFT	IEC/EN61000-4-4	±2KV	perf. Criteria A			
Immunity	Surge	IEC/EN61000-4-5	line to line $\pm 2$ KV/line to ground $\pm 4$ KV	perf. Criteria A			
	CS	IEC/EN61000-4-6	10 Vr.m.s	perf. Criteria A			
	Voltage dips, short interruptions and voltage variations	IEC/EN61000-4-11	0%, 70%	perf. Criteria B			

#### Product Characteristic Curve



Note: 1. With an AC input voltage between 85-115VAC and a DC input between 120-160VDC the output power must be derated as per the temperature derating curves;

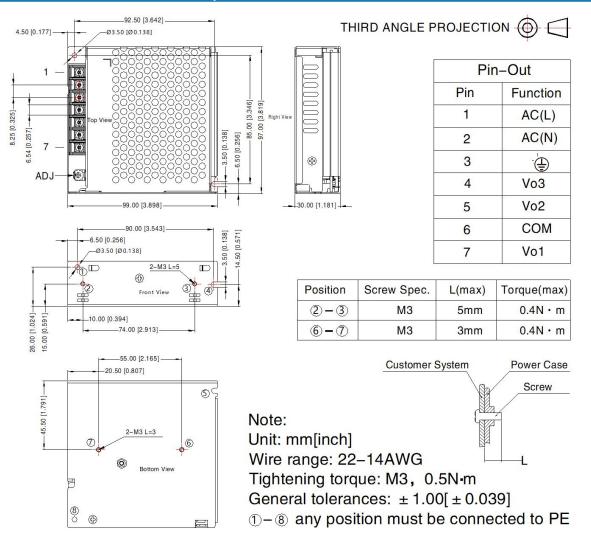
2. This product is suitable for applications using natural air cooling; for applications in closed environment please consult Mornsun FAE.



2023.07.27-A/7

Page 3 of 4

#### **Dimensions and Recommended Layout**



#### Note:

- 1. For additional information on Product Packaging please refer to www.mornsun-power.com. Packaging bag number: 58220066 ;
- 2. Unless otherwise specified, parameters in this datasheet were measured under the conditions of Ta=25°C, humidity<75%RH with nominal input voltage and rated output load;
- 3. All index testing methods in this datasheet are based on our company corporate standards;
- 4. In order to improve the efficiency, there will be audible noise generated when work at light load, but it does not affect product performance and reliability;
- 5. We can provide product customization service, please contact our technicians directly for specific information;
- 6. Products are related to laws and regulations: see "Features" and "EMC";
- 7. The out case needs to be connected to PE  $(\textcircled{\pm})$  of system when the terminal equipment in operating;
- 8. CAUTION: Double pole, neutral fusing. Disconnect mains before servicing."/"ATTENTION: Double pôle/fusible sur le neutre. Débrancher lalimentation avant lentretien;
- 9. Our products shall be classified according to ISO14001 and related environmental laws and regulations, and shall be handled by qualified units;
- 10. The power supply is considered a component which will be installed into a terminal equipment. All EMC tests should be confirmed with the final equipment. Please consult our FAE for EMC test operation instructions.

### Mornsun Guangzhou Science & Technology Co., Ltd.

Address: No. 5, Kehui St. 1, Kehui Development Center, Science Ave., Guangzhou Science City, Huangpu District, Guangzhou, P. R. ChinaTTel: 86-20-38601850Fax: 86-20-38601272E-mail:info@mornsun.cnwww.mornsun-power.com

**MORNSUN**<sup>®</sup>

MORNSUN Guangzhou Science & Technology Co., Ltd.

2023.07.27-A/7

Page 4 of 4