AC/DC 550W Enclosed Switching Power Supply LOF550-20Bxx-C(-CF) Series

















FEATURES

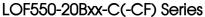
- Universal 90 264VAC or 127 370VDC input voltage
- Operating ambient temperature range: -40° to +70°
- Built-in active PFC function
- Output short circuit, over-current, over-voltage protection, over-temperature protection
- 320W with air cooling, 550W with 25CFM
- 5VDC standby output, 12VDC fan supply
- PG signal and remote sensing function
- Safety according to medical certification, suitable for BF application
- The base plate with conformal coating
- 3 years warranty
- Operating altitude up to 5000m
- Safety according to IEC62368, GB4943, IEC/EN60335, IEC/EN61558

LOF550-20Bxx-C(-CF) series is one of Mornsun's enclosed AC-DC switching power supply and suitable for all kinds of BF type (be accessible to patients) medical system equipment. It features universal AC input and at the same time accepts DC input voltage, cost-effective, low no load power consumption, high efficiency, high reliability and double or reinforced insulation. These converters offer excellent EMC performance and meet IEC/EN61000-1, IEC/UL/EN62368-1, GB4943.1, EN60335-1, IEC/EN61558-1, IEC/EN/ES60601-1 standards and they are widely used in areas of industrial, LED, street light control, electricity, security, telecommunications, smart home, etc.

Selection	Guide						
Certification	Part No.*	Cooling Method*	Output Power (W)*	Nominal Output Voltage and Current (Vo/Io)	Output Voltage Adjustable Range (V)	Efficiency at 230VAC (%) Typ. *	Capacitive Load (µF) Max.
	LOF550-20B12-C	Air cooling	309.6	12V/25.8A	11.4 -12.6	91	6000
UL/EN/IEC	LOI 330-20B12-C	25CFM	499.2	12V/41.6A	11.4-12.0	71	0000
OL/LIN/ILC	LOF550-20B15-C	Air cooling	310.5	15V/20.7A	14.25 -15.75	92	6000
	LOI 300-20B13-C	25CFM	499.5	15V/33.3A	14.20 - 10.70	72	0000
	LOFEE0 00010 C	Air cooling	320.4	18V/17.8A			
	LOF550-20B18-C	25CFM	500.4	18V/27.8A	17.1.10.0	00.5	4000
-	LOFFEO 00010 O	Air cooling	319.2	19V/16.8A	17.1-19.9	92.5	6000
	LOF550-20B19-C	25CFM	499.7	19V/26.3A			
LII /FN //FO	LOFFEO OODOA O	Air cooling	309.6	24V/12.9A	00.0 05.0	00	4000
UL/EN/IEC	LOF550-20B24-C	25CFM	549.6	24V/22.9A	22.8 - 25.2	93	6000
	105550 00007 0	Air cooling	310.5	27V/11.5A	25.65 - 28.35	93.5	4000
/58.	LOF550-20B27-C	25CFM	550.8	27V/20.4A		93.3	4000
UL/EN	105550 0000/ 0	Air cooling	309.6	36V/8.6A	34.2 - 37.8	94	2000
	LOF550-20B36-C	25CFM	550.8	36V/15.3A			3000
	105550 00040 0	Air cooling	312.0	48V/6.5A			0000
LII /5N1/150	LOF550-20B48-C	25CFM	550.0	48V/11.46A	45.6 - 50.4	94	2000
UL/EN/IEC	1 OFFE 000F 1 O	Air cooling	310.5	54V/5.75A	510 547	0.4	1500
	LOF550-20B54-C	25CFM	550.8	54V/10.2A	51.3 - 56.7	94	1500
LII /5N //50	LOF550-20B12-CF	Forced air cooling	499.2	12V/41.6A	11.4 -12.6	91	6000
UL/EN/IEC	LOF550-20B15-CF	Forced air cooling	499.5	15V/33.3A	14.25 -15.75	92	6000
	LOF550-20B18-CF	Forced air cooling	500.4	18V/27.8	17.1.10.0	00.5	4000
	LOF550-20B19-CF	Forced air cooling	499.7	19V/26.3	17.1-19.9	92.5	6000
UL/EN/IEC	LOF550-20B24-CF	Forced air cooling	549.6	24V/22.9A	22.8 - 25.2	93	6000
UL/EN	LOF550-20B27-CF	Forced air cooling	550.8	27V/20.4A	25.65 - 28.35	93.5	4000

MORNSUN®

AC/DC 550W Enclosed Switching Power Supply





	LOF550-20B36-CF	Forced air cooling	550.8	36V/15.3A	34.2 - 37.8	94	3000
111 /FN1/IFC	LOF550-20B48-CF	Forced air cooling	550.0	48V/11.46A	45.6 - 50.4	94	2000
UL/EN/IEC	LOF550-20B54-CF	Forced air cooling	550.8	54V/10.2	51.3 - 56.7	94	1500

Notes: 1.*Under any conditions, the total power of the product should not exceed the rated power. When the output voltage is increased, the total output power cannot exceed the rated output power, when the output voltage is decreased, the output current cannot exceed the rated output current; 2.*When measuring the full load efficiency, the fan should be connected to an external power supply. Fan loss is not included in the input power; 3.*LOF open frame series is also available, named LOF550-20Bxx;

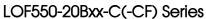
^{4.*25}CFM refers to LOF550-20Bxx-C series external fan speed, fored air cooling 25CFM refers to the built-in fan speed, which automatically starts when the LOF550-20Bxx-CF series are turned on.

Input Specification	ns					
Item	Operating Conditions	s	Min.	Тур.	Max.	Unit
Innut Valtares Denses	AC input		90		264	VAC
Input Voltage Range	DC input		127		370	VDC
Input Frequency					63	Hz
	115VAC		-		6.5	A
Input Current	230VAC			4.0		
	115VAC	Cold start		50		A
Inrush Current	230VAC			80		
	115VAC	F	0.98			-
Power Factor	230VAC	Full load	0.95			-
1	2,000 2 200	Contact leakage current		<0	.1mA	
Leakage Current	264VAC, 50Hz	Earth leakage current		<0	.5mA	
Hot Plug				Unav	ailable	

Output Specification	\$ [*]						
Item	Operating Conditions		Min.	Тур.	Max.	Unit	
Outrout Valtages Assumes at	Full load	12V/15V/18V/19V/24V/27V	-	±2		%	
Output Voltage Accuracy*	Full load	36V/48V/54V		±1			
Line Regulation	Rated load			±0.5		76	
Load Regulation	0%-100% load		-	±1	-		
Ripple & Noise*	20MHz bandwidth (peak-to-	peak value)	_		200	mV	
Temperature Coefficient				±0.03	_	%/℃	
Minimum Load			0		_	%	
	115VAC input		10		-		
Hold-up Time	230VAC input		10		-	ms	
Stand-by Power Consumption	Room temperature, 230VAC	18V/19V/27V/36V	_		0.5	W	
	input (PS_ON Low level)	12V/15V/24V/48V/54V	_		0.6		
	Recover time <5s after the short circuit disappear	18V/19V/27V/36V	Hiccup, continuous, self-recover			over	
Short Circuit Protection	Recover time <10s after the short circuit disappear	12V/15V/24V/48V/54V	Hiccup mode, constant current works 1s, turn off 10s, continuous, self-recover				
Over-current Protection		·	≥ 105%lo, hiccup, self-recover				
	12V		≤15.6	V			
	15V		≤19.5	V	Output voltage turn off,		
	18V		≤23.4	V			
	19V		≤23.4	V c			
Over-voltage Protection	24V		≤31.2		re-power on for recover		
	27V		≤35.1	V	-		
	36V		≤46.8V				
	48V		≤60.0	V			

MORNSUN®

AC/DC 550W Enclosed Switching Power Supply





	54V		≤63.0V				
Over-temperature Protection					r-temperatur ne temperatu		
Fan Power*			Offe	er output po	ower of 12V/0).5A	
DC ON Input Clands	Power on	PS_ON high	2		5	V	
PS_ON Input Signal*	Power off	PS_ON low	0		0.5	'	
	Power on	The PG signal goes high with 10ms to 500ms delay after power set up	10	-	500		
PG Signal*	Power off/Power fail	The TTL signal goes low at least 1ms before output below 90% of rated value	1			ms	
	High level	High	2		6	V	
	Low level	Low	0		0.6	'	
Remote Sense	When RS+ and RS- ar needed, left RS+ and	e connected to the system, with fi	unction of rer	mote volta	ge compens	ation, if no	
5V Standby	5Vsb: The load capac 120mVp-p(max.)	city is 0.6A without fan, the load cap	pacity is 1A wi	ith fan 25C	FM; tolerance	e 2%, ripple	

Note: 1.*Output Voltage Accuracy: including setting error, line regulation, load regulation;

^{6.*}For all the above test items, please refer to our company standard "AC-DC Black Box Test Specification" for specific test specifications and methods;

ltem		Operating Co	nditions		Min.	Тур.	Max.	Unit
	Input - output	-			4000			
Isolation	Input - 😩	Electric Strength Test for 1min. Leakage current		current<5mA	2000			VAC
Test	output - 😩				1500			
	Input - output	Environment t	emperature: 25 ± 5°C,		100	-		
Insulation	Input - 😩		dity: <95%RH, non-conder	nsing	100			ΜΩ
Resistance	output - 😩	Testing voltage			100			
	Input-output				2 x MOPP			
Isolation	Input - 🖶			1 x MOPP	OPP			
level	output - 😩			1 x MOPP				
Operating Temperature					-40		+70	- °C
Storage Temperature					-40		+85	
Storage Humidity		Non-condensing			10		95	0/ DL
Operating Humidity		Non-condensing		20		90	%RH	
Switching Fre	equency							KHz
		LOF550-20B12	/15/18/19-CF	+50℃ to +70℃	3.1			
		LOF550-20B24	/27/36/48/54-CF	+50°C to +70°C	3.25			
	Operating	25CFM	LOF550-20B12/15/18 /19-C	+50 ℃ to +70℃	2.5			%/℃
_	Temperature derating	200111	LOF550-20B24/27/ 36/48/54-C	+50°C to +70°C	2.75			
Power Derating	derailing		230VAC	+30 ℃ to +40 ℃	1			
Derailing		Air cooling	250 VAC	+40 °C to +60 °C	5			₩/°C
		(310W)	115\/A	+30 ℃ to +50 ℃	4.5			W/ C
		115VAC		+50 ℃ to +60℃	6			
	Input voltage	90VAC -115VA	С		1.0	-		%/VA
	derating	127VDC -160V	DC		0.76	-	_	%/VD
Safety Standard 12V		12V/15V/24V/	12V/15V/24V/48V					•

MORNSUN®

^{2.*}The "Tip and barrel method" is used for ripple and noise test, output parallel 47uF electrolytic capacitor (Low ESR) and 0.1uF ceramic capacitor, please refer to AC-DC Converter Application Notes for specific information;

^{3.*}For fan power connection method, please refer to 5, 6 in the external dimension drawing;

^{4.*}For PS_ON, 5V standby connection method, please refer to CN6 in the external dimension drawing;

^{5.*}For PG standby connection method, please refer to CN2 in the external dimension drawing;

AC/DC 550W Enclosed Switching Power Supply LOF550-20Bxx-C(-CF) Series



		EN60601-1(Report) Design refer to IEC62368-1, ES60601-1, GB4943.1, EN60335-1
	18V/19V	Design refer to EN/UL/IEC62368-1, GB4943.1, IEC/ES/EN60601-1, EN60335-1
	27V/36V	UL62368-1, ES60601-1 safety approved & EN/BS EN62368-1, EN/BS EN60601-1(Report) Design refer to IEC62368-1, GB4943.1, IEC60601-1, EN60335-1
	54V	UL62368-1, IEC60601-1 safety approved & EN/BS EN62368-1(Report) Design refer to IEC62368-1, GB4943.1, EN60335-1, EN60601-1
Safety Class		CLASS I
MTBF	MIL-HDBK-217F@25℃	>200,000 h

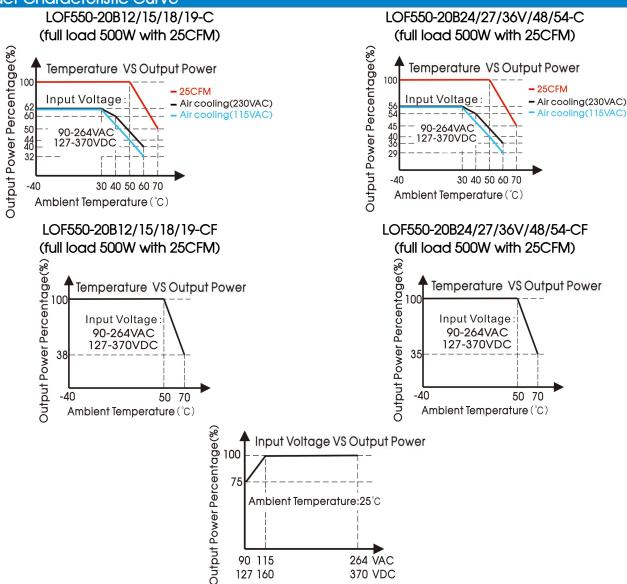
Mechanical	Specifications			
Case Material	Metal (AL5052, SUS304)			
Dimension	130.00mm x 86.00mm x 43.00mr	n LOF550-20Bxx-C series	160.00mm x 86.00mm x 43.00mm	LOF550-20Bxx-CF series
Weight	605g (Typ.)	LOF550-20Bxx-C series	645g (Typ.)	LOF550-20Bxx-CF series
Cooling Method*	Air cooling (310W) / 25CFM (500)W/550W)		
Notes: *Please refer to	o the product characteristic curve for	cooling method and power de	rating.	

Electroma	gnetic Compatibility (EMC	C)*		
	CE	EN55032(CISPR32)/EN	55011(CISPR11) CLASS B	
Emissions	RE	EN55032(CISPR32)/EN	55011(CISPR11) CLASS B	
ETTISSIOTIS	Harmonic Current	IEC/EN61000-3-2	CLASS A and CLASS D	
	Flicker	IEC/EN61000-3-3		
	ESD	IEC/EN61000-4-2	Contact ±8KV/Air ±15KV	Perf. Criteria A
	RS	IEC/EN61000-4-3	10V/m	Perf. Criteria A
Inonou in its (EFT	IEC/EN61000-4-4	±2KV	Perf. Criteria A
Immunity	Surge	IEC/EN61000-4-5	line to line ± 2 KV/line to ground ± 4 KV	Perf. Criteria A
	CS	IEC/EN61000-4-6	10 Vr.m.s	Perf. Criteria A
	DIP IEC/EN61000-4-11 0%, 70%	DIP IEC/EN61000-4-11	0%, 70%	Perf. Criteria B

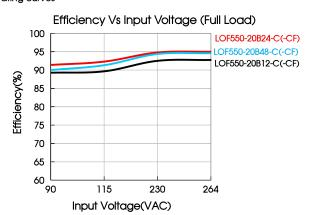
Note: "The power supply should be considered as a part of the components in the system. All EMC performance are been tested on a metal plate with a thickness of 1mm and a length of 360mm x 360mm. The power supply must be combined with the terminal equipment for electromagnetic compatibility confirmation.

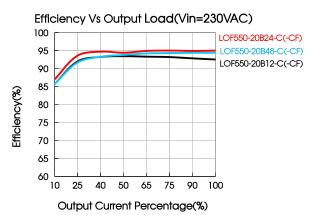


Product Characteristic Curve



Note: With an AC input voltage between 90 - 115VAC and a DC input between 127 - 160VDC the output power must be derated as per the temperature derating curves

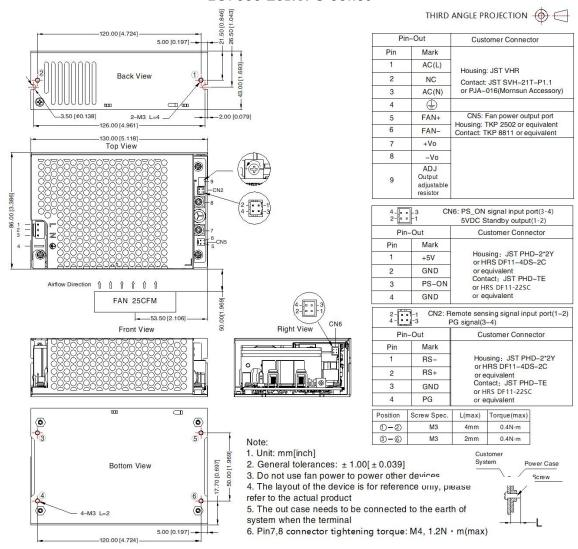






Dimensions and Recommended Layout

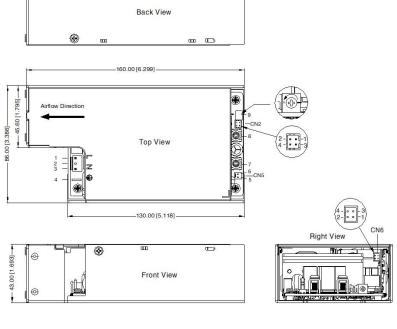
LOF550-20Bxx-C Series





LOF550-20Bxx-CF Series





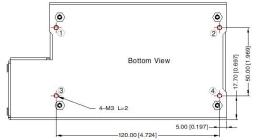
Pin-Out		Customer Connector	
Pin	Mark		
1	AC(L)		
2	NC	Housing: JST VHR	
3	AC(N)	Contact: JST SVH-21T-P1.1 or PJA-017(Mornsun Accessory	
4	(1)	or PJA=017 (Morrisun Accessor	
5	FAN+	CN5: Fan power output port	
6	FAN-	Housing: TKP 2502 or equivalent Contact: TKP 8811 or equivalent	
7	+Vo		
8	-Vo		
9	ADJ Output adjustable resistor		

2-00	-1	PS_ON signal input port(3-4) 5VDC Standby output(1-2)
Pin-	-Out	Customer Connector
Pin	Mark	1 10 20 10 10 10 10 10 10 10 10 10 10 10 10 10
1	+5V	Housing: JST PHD-2*2Y or HRS DF11-4DS-2C
2	GND	or equivalent
3	PS-ON	Contact: JST PHD-TE or HRS DF11-22SC
4	GND	or equivalent

Pin-	-Out	Customer Connector
Pin	Mark	
1	RS-	Housing: JST PHD-2*2Y or HRS DF11-4DS-2C
2	RS+	or equivalent Contact: JST PHD-TE
3	GND	or HRS DF11-22SC
4	PG	or equivalent

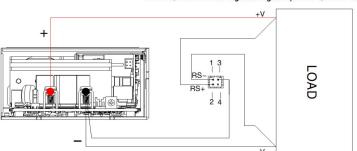
Power Case

Position	Screw Spec.	L(max)	Torque(max)
1 -4	M3	2mm	0.4N·m



Note:

- 1. Unit: mm[inch]
- 2. General tolerances: $\pm 1.00[\pm 0.039]$
- 3. Do not use fan power to power other devices
- The layout of the device is for reference only, please refer to the actual product
- 5. The out case needs to be connected to the earth of system when the terminal
- 6. Pin7,8 connector tightening torque: M4, $1.2N \cdot m(max)$



Remote sensing function wiring diagram

Note:

- 1. RS and RS + cannot be shorted or reversed, otherwise the power module will be damaged;
- 2. The remote compensation function can compensate the voltage drop on the output cable, which includes the sum of the cable drop connected to the output positive terminal and the output negative terminal;
- 3. If you need to use remote compensation function, the signal pin needs to be connected with the load and with a twisted pair.
- 4. The PJA-XXX series is the accessories of products, quotation is available.

AC/DC 550W Enclosed Switching Power Supply LOF550-20Bxx-C(-CF) Series



Note:

- For additional information on Product Packaging please refer to <u>www.mornsun-power.com</u>. Packaging bag number: 58220219 (LOF550-20Bxx-C); 58220220 (LOF550-20Bxx-CF);
- 2. Unless otherwise specified, parameters in this datasheet were measured under the conditions of Ta=25°C, humidity<75%RH with nominal input voltage and rated output load;
- 3. All index testing methods in this datasheet are based on our company corporate standards;
- 4. In order to improve the efficiency, there will be audible noise generated when working at light load, but it does not affect product performance and reliability;
- 5. We can provide product customization service, please contact our technicians directly for specific information;
- 6. Products are related to laws and regulations: see "Features" and "EMC";
- 7. The out case needs to be connected to PE ((1)) of system when the terminal equipment in operating;
- 8. CAUTION: Double pole, neutral fusing. Disconnect mains before servicing."/"ATTENTION: Double pôle/fusible sur le neutre. Débrancher lalimentation avant lentretien;
- Our products shall be classified according to ISO14001 and related environmental laws and regulations, and shall be handled by qualified units;
- 10. The power supply is considered a component which will be installed into a terminal equipment. All EMC tests should be confirmed with the final equipment. Please consult our FAE for EMC test operation instructions.

Mornsun Guangzhou Science & Technology Co., Ltd.

Address: No. 5, Kehui St. 1, Kehui Development Center, Science Ave., Guangzhou Science City, Huangpu District, Guangzhou, P. R. China Tel: 86-20-38601850 Fax: 86-20-38601272 E-mail: info@mornsun.cn www.mornsun-power.com

MORNSUN®